



Date:	Approved:
Туре:	
Fixture:	
Project:	

FCD803R-RGBW, an 8 inch round inground recessed luminaire with a stainless steel faceplate. This IP67 rated fixture is perfect for exterior use and inground applications. With its versatile RGBW and Tunable White color temperature options, along with a wide range of beam spreads, this luminaire offers customizable lighting solutions. The durable construction, including a marine-grade, corrosion-resistant aluminum housing and a clear tempered lens, ensures long-lasting performance. With its high lumen output and excellent lumen maintenance, this luminaire provides reliable and efficient lighting. The FCD803R-RGBW is compatible with various control systems, including DMX 512 and RDM, allowing for seamless integration into any lighting design. Backed by a 5-year limited warranty, this luminaire is a reliable and high-quality choice for any outdoor lighting project.



SPECIFICATIONS				
color temperature RGBW, Tunable White				
PHYSICAL				
beam spread	LED optics: Spot-10°, Narrow Flood-30°, Flood-60°, Wide Flood-80°, ASYM-15°x90° (image-free white lens)			
length/dimension fixture: 8.8" Ø x 11.0" D, PVC well housing: 8.4" Ø x 11.0" D				
weight 9.25 lbs				
housing marine grade, corrosion-resistant, high pressure aluminum (includes mounting sleeve)				
lens standard: 3/8" thick clear tempered, optional: SR = Slip Resistance, etched lens on outer surface				
mounting concrete pour installation (mounting sleeve included) - drainage required (improperly installed luminaires will void warranty)				
ingress protection silicone continuous gasket to seal out contaminants, dry, damp or wet locations IP67 rated				
construction 316 grade machined brushed stainless steel trim				

PERFORMANCE	
lumen output	1100 lm (All Color Channels On)
lumen maintenance	L70 > 70,000 hours
CCT modes	RGBW, RGBW & Tunable White, Tunable White
operating temperature	-4°F to 122°F (-20°C to 50°C)
protocols DMX 512, RDM (ANSI E1.20)	
ColourQuick (CQ)	provides uniform beam saturation instantaneously without scalloping
ColourClone (CC) manufacturing process uses robotic systems to provide 1 SDCM like consistency between luminaires by calibrating every luminates to the same exact X, Y, chromaticity coordinates	
ColourSoft (CS)	embedded firmware enables 16-bit resolution using only 8-bits of data to enhance the low trim curve for no-flicker at the slowest transition speeds
ColourMode (CM) RGBW and Tunable White in one luminaire using 6 DMX channels Channels 1-4 - RGBW, Channels 5-6* - Tunable White (Channel 5 = intensity and Channel 6 = CCT) *Tunable White mode must use the entire luminaire as one unit	
warranty	5-Year limited warranty

ELECTRICAL				
input voltage Universal 120 - 277 VAC				
power supply integral Class II, electronic high-power factor 99% @ 120V				
controls	SSL color controller, 3rd party DMX 512, RDM standard based control system			
certification ETL / cETL Listed, FCC-Part 15 Class A				
standards	UL1598 / CSA C22.2 No. 250.0 - Class I / IES LM-79 / LM-80			



Ordering Information

ORDERING INFORMATION									
FCD803R-RGBW		UNV			SS				
SERIES		VOLTAGE		COLOR	FINISH		LED OPTICS		OPTIONS
FCD803R-RGBW	UNV	120 - 277 VAC	RGBW	RGBW	SS Stainless Steel	SP	Spot (10°)	DMX	DMX Protocol (Required)
			RGBW-TW	RGBW & Tunable White		NFL	Narrow Flood (30°)	SR	Slip Resistant (Frosted Lens)
			TW	Tunable White		FL	Flood (60°)	RG	Rock Guard (not drive over rated)
						WFL	Wide Flood (80°)	LPVC	Less PVC Well Housing (For shipment separate of PVC Well Housing)
						ASYM	Asymmetrical (15°x90°)		

Well Housings (order separately)

99122 FCD803 PVC Well Housing - Shipped in advance of luminaire.

Cable Accessories (order separately)

REQUIRED: Each run requires a Field-Installed Data Terminator.

_ TCAPFIELD Field-Installed Data Terminator (W/ 120 OHM Resistor)

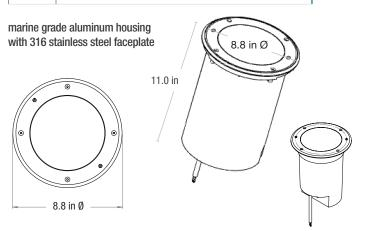
Control Components (Indicate the quantity needed for each item.)

 _ PDX2 Power Data Wiring Box (exterior rated)	 PHAROS TPC-FBB Flush Mount Back box for drywall installation
 _ PDX-RDS2 Power Data Wiring Box w/2-port splitter	 PHAROS TPC-SBB Surface Mount Back box for drywall installation
 _ PDX-RDS4 Power Data Wiring Box w/4-port splitter	 PHAROS EXT Extension for TPC Connectivity
 _ CL-RS4 4 Port RDM splitter w/120V power supply	 PHAROS LPC1 Lighting Playback Controller 1 (512 channels DMX/eDMX)
 _ SCSC-1WH White Wall Mount ColourSelect Controller (1 universe)	 PHAROS LPC2 Lighting Playback Controller 2 (1,024 channels DMX/eDMX)
 SCSC-2WH(2BK) White or Black Wall Mount ColourSelect Controller (2 universe)	 _ DXC-25 25 foot DMX cable
 _ CSC-1 ColourSelect Controller (1 universe)	 _ DXC-50 50 foot DMX cable
 _ CSC-2 ColourSelect Controller (2 universe)	 _ DXC-100 100 foot DMX cable
 _ PS-CSC Power Supply for CSC-1 / -2	 _ CD-10 10 foot controller data cable (for CSC only)
 _ DE3BK(WH) Nicolaudie STICK DE-3 Black or White Wall Mount Controller w/color dial	 _ CD-25 25 foot controller data cable (for CSC only)
 _ KE2-BK Nicolaudie STICK Black Touch Screen Wall Mount Controller	 _ CD-50 50 foot controller data cable (for CSC only)
 _ CW4-WH Nicolaudie STICK White Touch Screen with Internal WiFi	 _ CD-100 100 foot controller data cable (for CSC only)
GA2WH(BK) Nicolaudie STICK-GA2 White or Black Wall Mount Controller	 _ 5900 Multiverse Show Baby DMX Wireless Bridge (Indoor)
 PHAROS TPC-BN Touch Panel Controller - Black on Nickel (512 Channels EDMX)	 7400-5707M Show DMX Vero DMX Wireless Bridge (Exterior)
	Controller Data Cables/DMX Cables listed are exterior rated cables. (Belden 3105A or equivalent) CD cables have male XLR at one end.

Dimensions

PRODUCT DIMENSIONS - STANDARD PRODUCT

width	outside diameter 8.8" Ø, inner diameter 7.8" Ø
depth	11.0" D



MOUNTING - mounting sleeve included, one per fixture

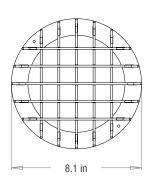
PVC housing	8.4" Ø
well housing depth	11.0" D

french drain required for proper installation, see installation instructions



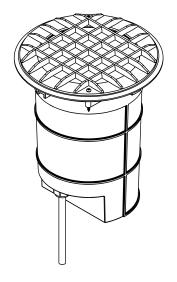
ACCESSORIES

RG - Rock Guard	8.1" Ø
add to fixture (above ground)	.5" D





Due to continuous development and improvements, specifications are subject to change without notice.

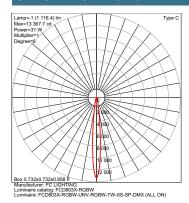


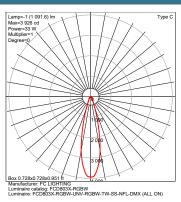
© FC Lighting, Inc.

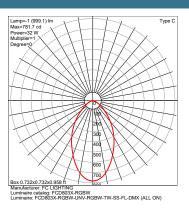


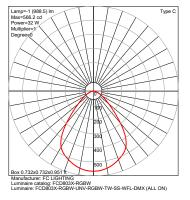
Photometry

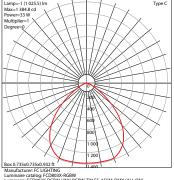
OPTICAL DISTRIBUTION











^{*} Slip-Resistant Lens option results in 0.83 lumen multiplier.





All These Features In A Single Fixture



RAPID-MIX COLOR

- Instantaneous Color Mixing Within 1 inch
- Shortest Distance in Industry for Blending Colors
- 4-in-1 RGBW LED designed to SSL Specifications

ColourLine RGBW fixtures provide the quickest color mixing in the industry. The SSL ColourQuick technology enables our ColourLine Linear Indoor Cove and Graze, as well as, our Outdoor Floods to color-mix almost instantly, within one inch.



RGBW AND TUNABLE WHITE IN ONE

- SSL Designed Firmware uses 6 DMX Channels
- RGBW and Tunable White (2-Step, > 90 CRI) in One Fixture
- 5 Distinct Fixture Personalities for -Maximum Flexibility

SSL uses Digital Dual Mode (DDM) technology to provide RGBW and Tunable White in one fixture! SSL firmware is designed to use 6 DMX channels in the DDM Personality Mode. Maximum Mood Enhancement is available to use for any type of environment. Channels 1-4 are reserved for RGBW. Channels 5-6 are used for White color tuning. Channel 5 controls intensity, channel 6 controls White color.



TRU-COLOR RGBW MATCHING

- Robotic Calibration of every fixture provides
- · Every fixture has same X. Y color coordinates
- Perfect match for add-ons and replacements

As part of our manufacturing process, SSL Automated Manufacturing Robots calibrate every fixture to the exact same X,Y color coordinates to provide Step-1 like consistency. This process enables every fixture to be an exact clone. At the end of the process, a bar code is generated for every board. This allows for exact matching for job add-ons or warranty replacements.

Scalable

- Full DMX, RDM control capability with latest industry standards
- . A wide variety of DMX protocol controls and system accessories
- SSL has many RGBW products utilizing the ColourLine Technology
- Multiple personality settings to enhance RGBW & Tunable White
- Control 1000's of DMX channels with multiple universes & zones
- · Powerful luminaires with super optics for long-throw applications
- · SSL provides turnkey design and technical integration support



SMOOTH LOW-TRIM DIMMING

- Flicker-Free Color Transitions and Dimming
- 16-bit performance (65,536 steps) using only 8-bit addressing
- SSL Engineered Custom Software and Firmware

Standard dimming technology uses 8-bit resolution for 256 individual steps. Our 32-bit on-board MCU uses SSL developed software to provide 16-bit resolution that allows 65,536 steps of resolution and only use 8-bits of addressing space! We also use a logarithmic delineation of the resolution to concentrate in the lower third of the dimming curve so the low-end dimming and color transitions have zero flicker.

Wiring Configurations



SINGLE SEGMENT CONFIGURATION EXAMPLES

STANDARD CONFIGURATION

- 1) DMX-RDM Controller
- 2) DMX Data Cable DXC-xx or CD-xx (CSC only)
- 3) RGBW Flood (with standard 5-Pin cord whip)
- 4) Controller Data Cables/DMX Cables are exterior rated (by others). (Belden 3105A or equivalent) CD-XX cables have male XLR at one end.

AC Power - Supplied by others in various methods; to each fixture separately, in separate conduits, or in the same conduit (Cables with same voltage rating).

GENERAL:

- All electrical connections must be in accordance with codes, ordinaces, or the National Electrical Code.
- 2 Before starting the installation, make sure all the electricity has been turned off and the electrical breaker has been locked out and tagged out.
- To ensure the success of the installation, be sure to read these instructions and review the disgrams throughly before beginning.
- Do not exceed the fixture specified voltage
- The fixture cord should be fed throught the top knockout 5. hole of the jbox.

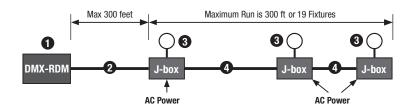
NOTE: The important safeguards and instructions appearing in this manual are not meant to cover all possible conditions and situations that may occur.

INSTALLATION:

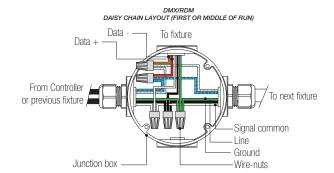
- 1) Verify Physical Layout Plan
- a) Ensure all hardware is present.
- b) Ensure all electrical feeds are correctly positioned with all hardware and any other active components.
- c) Confirm DMX Addressing Plan
 - i. SSL recommends pre-addressing fixtures before mounting installation.
 - ii. Ensure that addressing is documented for future upgrading, configuring or troubleshooting.
 - iii. Create an addressing table to document all fixture IDs and their physical location.

Notice

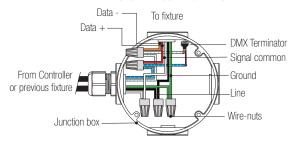
- Maximum of 32 DMX/RMS enabled fixtures per run
- UL wiring details shown
- DMX terminator is required at the end of each run to maintain data integrity



WIRING DIAGRAM AT JUNCTION BOX - FOR UL OR CE OPTIONS



DMX/RDM DAISY CHAIN LAYOUT END OF THE RUN



Wiring Color Code

UL Color Code	CE Color Code	USE
Green	Yellow/Green	Ground
Black	Brown	Line (120 - 277 VAC)
White	Blue	Line/Netural
Red/Blue	Purple	Data +
Orange/White	Orange	Data -