

## **FCSL2003**



Date:	Approved:
Туре:	
Luminaire:	
Project:	

FCSL2003 13" exterior die-cast aluminum step light with heavy walled die-cast louvered faceplate, for masonry or drywall construction. IP68 rated for damp, dry or wet locations.



### **SPECIFICATIONS**

PHYSICAL	
dimensions	13" W x 4.5" H x 3.9" D
weight	5 lbs
housing	Marine grade, corrosion resistant, heavy walled, high pressure, die-cast aluminum with snap-in Screwless faceplate standard.  Optional captive recessed stainless steel tamper resistant screws (TRS option). Back Box is high strength, black Polycarbonate with UV protection (UL 746C rated f1) and flame rated (UL94 5VA).
lens	White glass lens
mounting	Concrete pour, masonry, solid composite, special construction, and drywall construction mounting kit included. Hanger bar mounting optional.
ingress protection	Optical / driver unit is IP68 rated dry, damp or wet locations. All seals are injection molded silicone.
faceplate finish	Die cast aluminum faceplate. Six stage chemical iron phosphate conversion pre-treatment. Polyester powder coat finish, 18 μm minimum thickness, 5,000 hour salt spray test (ASTM B117) compliant with Florida, AAMA 2604 specification.

PERFORMANCE	
color	2700K, 3000K, 3500K, 4000K, 5000K, Amber, Red, Blue
lifetime	L70 > 70,000 hours
color consistency	3 SDCM, 85 CRI (White Light)
operating temperature	-13°F to 104°F (-30°C to 40°C)
warranty	5-Year limited warranty (refer to website for details)

ELECTRICAL	
input voltage	Universal 120 - 277 VAC
power supply	Integral, electronic high-power factor $>$ 94% @ 120V, THD of $\leq$ 20%
standards	cETLus
power consumption	14W (209 lm), 20W (299 lm)
dimming	optional: TRIAC dimming (120V only), 0-10V dimming (1% minimum)

Due to continuous development and improvements, specifications are subject to change without notice. FC Lighting reserves the right to change lab test details or specifications without notice. Product use certifies agreement to FC Lighting terms and conditions.



© FC Lighting

US Commercial Lighting Manufacturer Since 1982



# Ordering Information

#### **PART NUMBER** FCSL2003 VOLTAGE LUMENS **FINISH OPTIONS** MODEL CCT CRI **FCSL2003** UNV 120 - 277 VAC White Light **Mono Color** CR185 2 85 CRI 209 lm (14W) BKE Black LD <sup>2</sup> 0-10V Dimming - 1% minimum 120V 1 120 VAC 27K 2700K **AMB** Amber > 560nm (14W) 3L <sup>2</sup> 299 lm (20W) ET TRIAC Dimming (120V only) BRE Bronze **3K** 3000K RED Red (14W) **GRE** Graphite Grey Tamper Resistant Screws (Torx Pin) BLU Blue (14W) 35K 3500K SLE Hanger Bar (Drywall Mounting) Silver **4K** 4000K WHE White Less Back Box - for shipment separate of Back Box **5K** 5000K CCE Custom Color

#### Footnote:

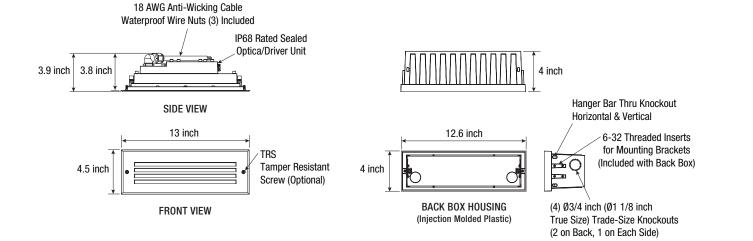
- For ET option.
- For White Light. Does not apply to Mono Color.
- 3 Luminaire must be mounted into FC Lighting supplied Back Box shipped with or separate of luminaire.

#### **BACK BOX KITS**

**A2000-BB-ETL** Back Box Kit - Complete Back Box shipped with mounting kit, shipped in advance of luminaire.

A2000-BB-ETL-HB Back Box Kit w/ Hanger Bar - Includes (#A2000-BB-ETL) Complete Back Box shipped with mounting kit and Hanger Bar (HB), shipped in advance of luminaire.

PRODUCT DIMENSIONS		MOUNTING		
width	13" W		back box width	12.6" W
height	4.5" H		back box height	4" H
depth	3.9" D		back box depth	4" D



Due to continuous development and improvements, specifications are subject to change without notice. FC Lighting reserves the right to change lab test details or specifications without notice. Product use certifies agreement to FC Lighting terms and conditions.

US Commercial Lighting Manufacturer Since 1982

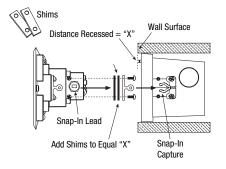
**Specification Sheet** 



# Back Box Assemblies and Options

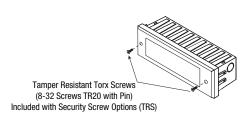
#### SHIMS - (8 each) Included with Luminaire

Shims provided to compensate for Back Box misalignment



#### **OPTIONAL** — Tamper Resistant Screws (TRS)

Torx screws with pin, finished to compliment faceplate finish

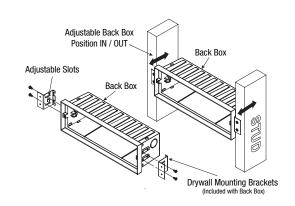


Note: Tighten to 18 in-lbs

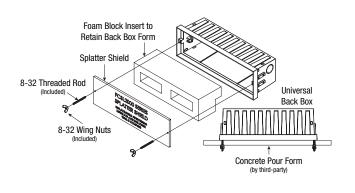
### MASONRY BRACKETS — Included with Black Box Kit

# TOP VIEW Brick Make Back Box Flush with Finished Surface Screws on Masonry Bracket Adjust to Align Back Box Up / Down **Fasten Mounting** Brackets on Bottom

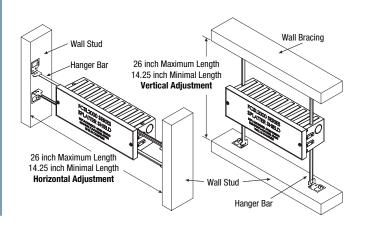
### **DRYWALL BRACKETS** — Included with Black Box Kit



### **CONCRETE POUR SETUP** — Included with Black Box Kit



### **OPTIONAL** — Hanger Bars (HB)



Due to continuous development and improvements, specifications are subject to change without notice. FC Lighting reserves the right to change lab test details or specifications without notice. Product use certifies agreement to FC Lighting terms and conditions.



US Commercial Lighting Manufacturer Since 1982

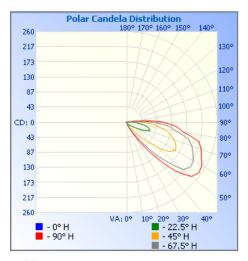
**Specification Sheet** 



# Photometry

### **OPTICAL DISTRIBUTION**

lumen output	299 lm	209 lm
power consumption	20W	14W



itl illuminations testing laboratory: Report #3737

Due to continuous development and improvements, specifications are subject to change without notice. FC Lighting reserves the right to change lab test details or specifications without notice. Product use certifies agreement to FC Lighting terms and conditions.